SPECIFICATION



QUARTZ Customer

Applied To

Product Name: SPEAKER

Model Name: KP2036SP3-6477

Drawing No. : KFC6477

Signature of Appronal

Signature of KEPO

Approved by	Checkde by	Issued by	Date
Jan 1	(sou	主义	

宁波凯普电子有限公司



Ningbo Kepo Electronics Co.,Ltd.

Certificate 宁波东钱湖镇东钱湖工业区宝源路 25 号

TEL:+86-574-88370330 FAX:+86-574-88370329

No.25 Baoyuan road Dongqian Lake, Industry Area, Dongqian town, Ningbo City, China(Post Code:315121)

Sales@chinaacoustic.com

www.chinaacoustic com

Specification for Speaker	Page	2/9
openioalien ter opeaker	Revision No.	1.0
Model No. : KP2036SP3-6477	Drawing No.	KFC6477

CONTENTS

- 1. Scope
- 2. General
- 3. Electrical and Acoustic Characteristics.
- 4. Reliability Test
- 5. Measurement Block Diagram & Response curve
- 6. Structure
- 7. Dimensions
- 8. Packing
- 9. Revision

	Specification for Speaker	Page	3/9
		Revision No.	1.0
Model No.	: KP2036SP3-6477	Drawing No.	KFC6477

1. Scope

This specification is applied to the dynamic speaker which is used all of the electrical acoustic product.

- -- compact, rich sound
- -- applications: mobile phone, PDA, notebook computer, etc. ..

2. General

 2.1 Out-Diameter
 : 20 mm

 2.2 Height
 : 3.8 mm

 2.3 Weight
 : 2 g

2.4 Operating Temperature range:

-20~+70°C without loss of function

2.5 Store Temperature range:

-30~+70°C without loss of function

3. Electrical and Acoustic Characteristics.

Test condition : 15 \sim 35 °C, 25% \sim 85% RH, 860 \sim 1060 mbar

3.1 speaker

No	Items	Specification		
1	Impedance	$8 \Omega \pm 15\%$ (1Vrms at 1KHz)		
2	Sound Pressure Level	90 dB ± 3dB (0.1W/0.1M at 1kHz)		
3	Resonance Frequency	900 Hz ± 20%		
4	Frequency Range	Fo ~20KHz		
5	Input Power	Rated 0.5 W / Max. 1 W		
6	Distortion	<10% Max. at 2kHz/2Vrms		
7	BuZZ and Rattle	Should not be audible buzzes, rattles when the 2V sine wave signal swept at frequency range.		
8	Polarity	When supplied plus D.C. voltage to (+) terminal, the cone diaphragm must move to forward.		

	Specification for Speaker	Page	4/9
Model No. : KP2036SP3-6477	Revision No.	1.0	
	: KP2036SP3-6477	Drawing No.	KFC6477

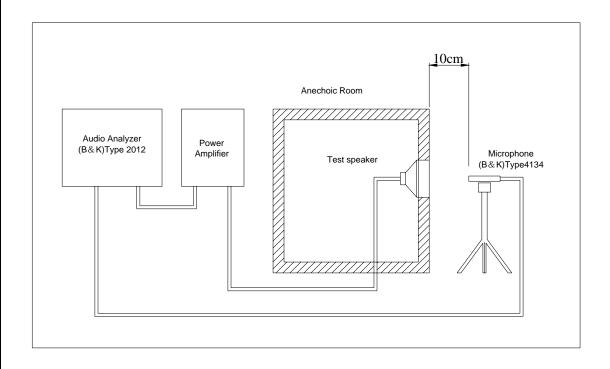
4. Reliability Test

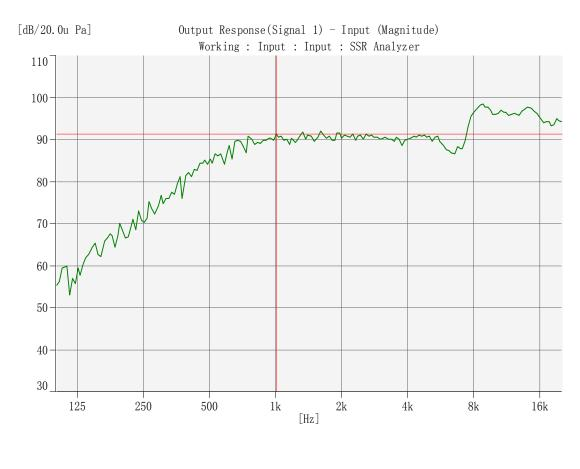
After test(1~7item), the speaker S.P.L . difference shall be within $\pm 3 dB$, and the appearance not exist any change to be harmful to normal operation (e.g. cracks,rusts,damages and especially distortion).

No	Items	Specification	
1	High Temperature Test	After being placed in a chamber with +70±3 ℃ for 96 hours and then being placed in natural condition for 1 hour, speaker shall be measured.	
2	Low Temperature Test	After being placed in a chamber with -30±3 ℃ for 96 hours and then being placed in natural condition for 1 hour, speaker shall be measured.	
3	Humidity Test	After being placed in a chamber with 85 to 90%R.H. at +40±2 °C for hours and then being placed in natural condition for 1 hour, speaker shall be measured.	
4	Thermal Shock Test	After being placed in a chamber at +70°C for 1 hour, then speaker shall b placed in a chamber at -20°C for 1 hour(1 cycle is the below diagram). After 6 above cycles, speaker shall be measured after being placed in natural condition for 1 hour. +70°C -20°C 1 hour 1 hour	
5	Vibration Test	After being applied vibration of amplitude of 1.5mm with 10 to55Hz band of vibration frequency to each of 3 perpendicular directions for 1 hour, then placed in natural condition for 1 hour, speaker shall be measured.	
6	Drop Test	The speaker when mounted in the jig which weight 85g~100g, shall with stand 15 times random drops from a height of 1.5 meter to a concrete floor faced with 5mm thick hard wood board.and be nothing mechanical damage.	
7	Load test	After being applied loading white noise with input power 0.5W(2Vrms.) for 96 hours, then placed in natural condition for 1 hour, speaker shall be measured.	
8	Insulation test	When they are measured with DC 100V the insulation resistance between v.c. terminal and frame must be more than 1 $M\Omega$	

Specification for Speaker	Page	5/9
Specification for Speaker	Revision No.	1.0
Model No. : KP2036SP3-6477	Drawing No.	KFC6477

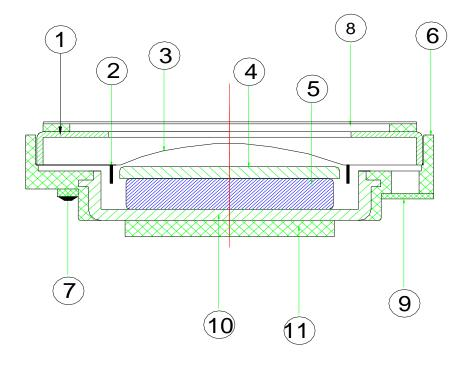
5. Measurement Block Diagram & Response curve





Specification for Speaker	Page	6/9
· · · · · · · · · · · · · · · · · · ·	Revision No.	1.0
Model No. : KP2036SP3-6477	Drawing No.	KFC6477

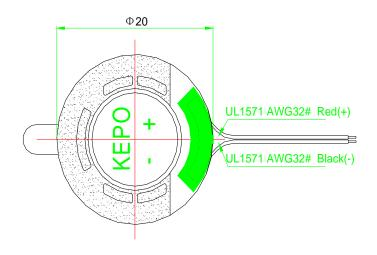
6. Structure

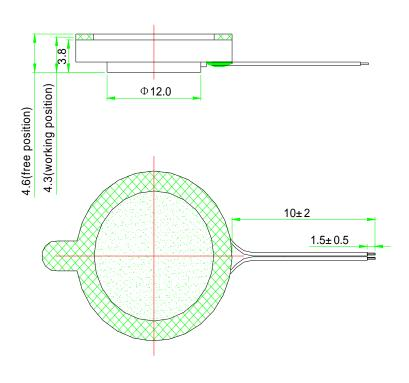


11	Cushion		paper	800+PSR0. 2+800
10	O Yoke		SPC	
9	Screen	1	3B	
8	Gasket	1	unwoven fabric	800+2B+800+PSR0.3+800
7	Terminal	1	Epoxy PCB	
6	Frame	1	PBT	
5	5 Magnet		Nd-Fe-B	
4	Plate	1	SPC	
3	Diaphragm	1	PEN	
2	Voice Coil	1	Copper	
1	Cap	1	SUS304	
No.	Part Name	Q'ty	Material	Remarks

Specification for Speaker	Page	7/9
Specification for Speaker	Revision No.	1.0
Model No. : KP2036SP3-6477	Drawing No.	KFC6477

7. Dimensions





FIRST ANGLE PROJECTION

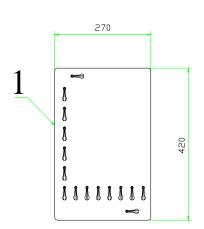
 \oplus

UNIT : mm

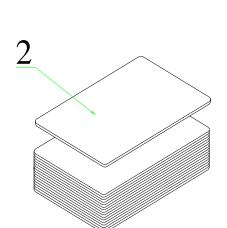
Tolerance : ± 0.2

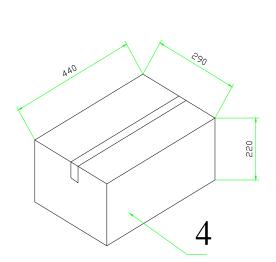
Specification for Speaker	Page	8/9
	Revision No.	1.0
Model No. : KP2036SP3-6477	Drawing No.	KFC6477

8. Packing



100Pcs





QTY: 2000Pcs 440 x290 x220

Specification for Speaker		Page	9/9)		
Mod	lel No. : K			Revision No.	1.0	
IVIOU	lei NO. · K	P20303	5F3-0477	Drawing No.	KFC6	477
	9. Revision	on				
Rev. No.	DATE	PAGE	DESCRIPTION			ВОМ
1.0	2011-4-21		Primary			